2025

Admission Guidelines

Admission to Master's program in Data Science

(For Admission in April 2025)

Campus Information

Students enrolled in the Master's Program in Data Science, Graduate School of Data Science, will study at **Ariake Campus**.

<Deferred Tuition Payment Plan>

For details and eligibility, refer to the Musashino University website.

The Admission Policy of the Graduate School of Data Science can be found online on the Musashino University website.

Contact details

Musashino University Admissions Office
Tel: 03-5530-7300

Office hours: 8:45 am to 5:00 pm on weekdays and 8:45 am to 3:00 pm on Saturdays

(closed during university holidays, Sundays, public holidays, and the New Year holidays) * The office hours might be change. As for the latest information, please check our website.

Website: https://www.musashino-u.ac.jp/ Email: nyushi@musashino-u.ac.jp

響き合って、未来へ。



世界の幸せをカタチにする。 Creating Peace & Happiness for the World



武蔵野大学大学院

Admission capacity Application

eligibility

10 students for the Master's Program in Data Science

1. Satisfy one of the following requirements (1 to 6).

- (1) Have graduated or be expected to graduate from a four-year university program by the end of March 2025
- (2) Have been granted or be expected to be granted a bachelor's degree as stipulated under Article 104 of the School Education Law by the end of March 2025
- (3) Have completed or be expected to complete 16 years of formal education outside Japan
- (4) Have been designated as eligible by the MEXT
- (5) Have graduated from a junior college, higher professional school, or advanced vocational school or have completed their studies at another educational institution, be recognized by the Graduate School of Data Science as having academic achievements equivalent to those of university graduates, and be at least 22 years old by April 1, 2025
- (6) Have been recognized by the Graduate School of Data Science as having academic achievements equivalent to those of university graduates as a result of having taken an individual application eligibility examination and be at least 22 years old by April 1, 2025
 - * If you submit your application on the basis that you fit one of descriptions (4), (5) or (6) above, you are required to pass our individual application eligibility examination (complete Form 9), which will examine your eligibility to apply based on your latest graduation certificate and academic transcript as well as your academic and work history. Please send the required PDF data to the Musashino University Admissions Office by email from Friday, July 19 and Thursday, July 25, 2024 if you are applying for Intake I. From Friday, October 18 and Thursday, October 24, 2024 if you are applying for Intake II. From Friday, January 16, 2025 if you are applying for Intake III. Documents will not be accepted outside these periods. You will be notified of your examination results at a later date. You must pass this examination before you can submit your application.

 Email address of Musashino University Admissions Office: nyushi@musashino-u.ac.jp

2. The following applicants must meet all the applicable requirements.

Applicants for the entrance examination for working adults

- Applicants must have at least three years of real-world experience and be at least 25 years old as of April 1, 2025 Applicants with a nationality other than Japanese
- Applicants must have a status of residence of "Student," "Permanent Resident," "Spouse or Child of Japanese National," "Spouse or Child of Permanent Resident," or "Long-term Resident," or can gain permission to change their status of residence to "Student" and be able to pay for their tuition fees and living expenses while studying at the Graduate School of Data Science.
- Applicants must submit one of the certificates listed below as proof of their Japanese or English language skills.
 (No minimum scores are required, but the certificate must have been <u>obtained no earlier than August 1, 2022, to be valid.</u>)

Japanese skills

Japanese Language Proficiency Test (JLPT), Examination for Japanese University Admission for International Students (EJU) (Japanese excluding writing]), J.TEST, BJT Japanese Proficiency Test, Japanese Proficiency Test (JPT), or Japanese proficiency test for Japanese majors administered by the Ministry of Education of the People's Republic of China

English skills

TOEFL iBT®, IELTS, or TOEIC® (L&R)

Examination schedule

Category	Application Period (postmark deadline)	Examination Date	Result Announcement (announced at 12:00 pm)	Admission Period* (postmark deadline)
Intake I	August 17, 2024 (Sat)-	September 22, 2024	September 27,	September 28, 2024 (Sat)-
	August 30, 2024 (Fri)	(Sun)	2024 (Fri)	October 8, 2024 (Tue)
Intake II	November 15, 2024 (Fri)-	December 15, 2024	December 20,	December 21, 2024 (Sat)-
	November 22, 2024 (Fri)	(Sun)	2024 (Fri)	January 9, 2025 (Thu)
Intake III	February 5, 2025 (Wed)- February 14, 2025 (Fri)	March 9, 2025 (Sun)	March 14, 2025 (Fri)	March 15, 2025(Sat)- March 21, 2025 (Fri)

^{*} For Intakes I and II, you may opt to complete your admission procedure in two stages (installment and postponed payment).

Examination subjects and venues

Category	Examination	Location of Examination		
Calegory	9:40 - 10:40	11:30 - 12:30	14:00 -	Location of Examination
General	Written Examination regarding Data Science (Hold English Examination) (max. score: 100)	Essay regarding Data Science	interview, oral examination	Ariake Campus
International students*1		(max. score: 100)	(max. score:	Online
Working adult		,	,	Ariake Campus

^{*} International student applicants: All intakes are conducted online. Their Japanese or English language skills are examined.

- Examinations are conducted at the <u>Ariake Campus</u> (see map on P. 10) (International students will take online examinations).
- · The start time for the interview may be subject to changes depending on the number of applicants.
- If you will be absent from the examination, please contact the Musashino University Admissions Office (Tel: 03-5530-7300) in advance.

Application documents

Application documents	Notes				
Academic transcript issued by university you attended (original)	These certification documents must be written in Japanese, English or Chinese. If they are written in any other language, an official Japanese or English translation must be submitted along with the original. Translation need to be certified as the identical to the original certificate				
Certificate of graduation or expected graduation issued by your university (original)	by your school/ an embassy/consulate or an appropriate private office (except Japanese language school). If the translation is to be done by a private company etc., the translation should clearly indicate the agency and be signed or stamped by the translator. If you cannot submit the originals of these documents, you can instead submit certified true copies (i.e., photocopies that have been certified as true copies of the originals by an embassy, a notary public, or other public official). In addition, if you submit a photocopy of your graduation diploma instead of your graduation certificate, the photocopy must be a certified true copy. (Uncertified photocopies will not be accepted.) If you enter more than one undergraduate and/or post-graduate universities on your application form, you must submit the academic transcript and graduation certificate (originals) issued by each of the relevant educational institutions.				
Application form 0	Complete Form 1 -1 and 1 -2. If you did not write a graduation thesis, enter "None" in the relevant field.				
Photo	Must be taken in the last three months. 4 cm L x 3 cm W. No background. Either a black-and-white or color photo is acceptable. Write your name on the back of the photo and paste it inside the frame provided on the application form 0 -1.				
Research plan	Complete Form ② . If the form is split into multiple pages, insert the page number in the top right-hand corner of each page.				
Applicant assessment reports	Have at least two references create assessment reports for you. Complete Forms 1 and 2 -2. You must submit at least two reports (by two different people). Example) For general or international students: Your current seminar supervisor and another faculty member				
Photocopy of your passport (size: A4)	For working adults: your direct supervisor and another manager These documents must be submitted by applicants with a nationality other than Japanese. The photocopies must include all pages that provide your name, date of birth, photograph, gender, nationality, status of residence, and period of stay.				
Academic transcript and certificate of attendance issued by Japanese language school you attended (original)	If you are or have been enrolled at a Japanese language school, you are required to submit the originals of your academic transcript and certificate of attendance issued by your school. (Note that the documents must have been issued within the past three months.)				
Photocopy of written proof of your Japanese or English proficiency (size: A4)	Submit one of the certificates listed below. (No minimum scores are required, but the certificate must have been <u>obtained no earlier than August 1, 2022, to be valid.)</u> Japanese skills Certificate (including scores) for the Japanese Language Proficiency Test (JLPT) Score report for the Examination for Japanese University Admission for International Students (EJU) (Japanese (excluding writing section) Score report and certificate for the J.TEST Score report and certificate for the BJT Business Japanese Proficiency Test Certification of having taken the Japanese proficiency test for Japanese majors administered by the Ministry of Education of the People's Republic of China Certificate for Japanese Proficiency Test (JPT) If you took the Examination for Japanese University Admission for International Students (EJU) for one or more subjects other than Japanese, you are also required to submit photocopies the results for each of the other subjects. English skills Score certificate for TOEFL iBT®, IELTS, or TOEIC® (L&R)				
Work history (size: A4)	Submit this document if you are a working adult (free format).				
Online Student Selection Pledge (International students only)	Complete Form ② . This form must be completed using a ballpoint pen (black) or fountain pen. * Record the date and your name and then affix your personal seal (or add your signature in the required field if you do not have your own personal seal).				
Printout of the email notification of your application eligibility examination results (size: A4)	Submit this document if you took an individual application eligibility examination.				

* If the name used in your application documents differs from your current name due to marriage or other such reasons, enclose a certificate of proof issued by a public institution. If you change your name or address after submission of your application, please inform the Musashino University Admissions Office (Tel: 03-5530-7300)

[The project that you wish to conduct]

Select the project below that best suits your research interests and enter the name of the project in the "Name of project of that you wish to conduct" field on your application form **1**-1. Make sure that you understand the content of the project. We also recommend that applicants attend the consultation sessions provided by the Graduate School of Data Science to consult with faculty members about the research that he/she wish to conduct.

- (1) Semantic Computing and Al Application
- (2) Human Behavior Technology and Social Innovation
- (3) Neural Network and Al Algorithm
- (4) Data Sensorium
- (5) Data Science Business
- (6) Machine Learning and Data Analytics
- (7) Behaviour Recognition and Interaction for XR Spaces
- (8) Research Direction Discovery

Application method

[Application process]

Applications must be completed online by entering the required information on the form available through the Musashino University website.

(1) Access the online application website

Open the online application screen via the Musashino University website or access the online application website directly (https://www.mu-u.jp/shutsugan/) during the application period. Make sure that your PC system meets the requirements described below and follow the instructions.

PC system requirements

The recommended browsers and versions are as follows.

Windows: - Microsoft Edge (latest version) - Chrome (latest version)

- Firefox (latest version)

Mac OS: - Safari 9.0 or above

(2) Obtain a My Page ID

You need to register your My Page ID only once.

(3) Register your application information

After logging in to My Page, enter the necessary information in accordance with the instructions shown on the display. Select your examination category and other information, and note your entrance examination fee.

* You cannot change your application information after paying your entrance examination fee.

(4) Enter your personal information

Register your personal information in accordance with the instructions shown on the display.

Carefully enter your address, contact information, name, and other necessary information.

You cannot change your personal information after paying your entrance examination fee.

(5) Pay the entrance examination fee

■ Entrance examination fee: 35,000 yen

Pay your entrance examination fee by one of the following methods. Note that your payment will be processed immediately upon completion. For more details about the payment procedure, visit the application website.

Administration fee for your entrance examination fee payment

In addition to the entrance examination fee, an administration fee (780 yen) is required.

Payment methods for the entrance examination fee

The following four payment methods are available:

(1) Convenience Store

Only cash payments are accepted. Payments exceeding 300,000 yen per application cannot be accepted. Follow the instructions on the online application screen.

Convenience stores









Payment Procedure

Tell the staff that you want to make an online payment (インターネット支払い) and hand him/her the Payment Slip (払込票) that you printed out or give him/her your Payment Slip Number.

*If you did not print out the Payment Slip beforehand, you can just tell the clerk your Payment Slip Number.

The multi-function copiers should not be used.

Service Menu	Payments	Online	
Payments/Online Purchases/Smart Pit Payments	Tap here if you have a number	Purchases/Payments	
Payments	Proceed to the number input screen	Enter your online transaction number	
Multipayment Service	Enter your customer number		
Enter your customer number	Enter your confirmation number	Proceed to the next page	
Enter your confirmation number	Agree to the terms and use the service		

If your entry is correct, press the "Confirm" button and then the "Print Out" button.

The machine will print out a slip. Take it to the checkout and pay the entrance examination fee in cash within the next 30 minutes.

(2) Pay-easy

You can pay the entrance examination fee at any ATM owned by Mizuho Bank, Sumitomo Mitsui Banking Corporation, Resona Bank, Saitama Resona Bank, MUFG Bank, Japan Post Bank, or other local banks, via the internet banking sites of these city banks or local banks, or other financial institutions such as shinkin banks, credit unions, labor banks, agricultural cooperatives, or fishery cooperatives. Check the financial institutions than can be used at the link below:

Econtext: https://www.econtext.jp/bank list/list.html

Payment procedure

(Internet banking) Log in to the internet banking site of the financial institution. *You must make an account at the financial institution in advance.

Select [Payment of taxes and fees] or [Pay-easy].

Enter the Receipt number, Customer number, and Confirmation number.

Pay the entrance examination fee (select cash or cash card when using a bank ATM).

(3) Bank transfer (GMO Aozora Net Bank virtual account)

After you select the payment method, we will notify you of the account to which you can make a payment from each financial institution.

* Transfers from overseas cannot be accepted.

(4) Credit card

We accept VISA, MasterCard, JCB, AMERICAN EXPRESS and Diners Club cards. You will need to enter your credit card details for proof of identity, so make sure you get your credit card ready before submitting your application. The payment must be made in a single installment. Please check your credit card limit in advance.

^{*} The convenience stores where you can pay the entrance examination fee or the screen layouts and button names for their in-store terminals may be subject to change. Be sure to visit the online application website for information on the payment method.

^{*} The configuration or button names on the screen may be changed.

(6) Completing registration of your application

After the registration of your application is completed, your application number will be displayed. Your application number will also be provided to you by an email confirming the completion of the registration. Be sure to keep a record of your application number, which is needed to make inquiries and obtain your admission card.

If you choose a payment method other than credit card, complete your payment in accordance with the Entrance Examination Fee Payment Procedure. The steps to download the Procedure are shown below. If you choose to pay by credit card, your payment will be automatically completed upon the completion of the registration

After your application is successfully registered, you need to print out an address label, which is needed for the next section, "(7) Post your application documents." Go to "Check my application information" in the My Page Menu on the application website and select your entrance examination from the list of applications. When you click "See the details" of the detailed information displayed at the bottom, the details of your application information will be displayed. Download the address label from "Download an Address Label" at the bottom. It is recommended that you also download the Entrance Examination Fee Payment Procedure from "Download the Entrance Examination Fee Payment Procedure" and the Application Document Checklist from "Download the Application Document Checklist." Although you are not required to submit these two documents, you are advised to have them for reference. If you do not have a printer, write the delivery address and your application number, name, and address on the front of the envelope.

(7) Post your application documents

Securely attach the address label to a commercially available envelope (of any size). Send your application documents by Kan-i Kakitome Sokutatsu (express registered mail) in the envelope to the delivery address shown below from a post office counter. (We will not accept application documents brought directly to the Admissions Office.)

> **Delivery** Address

General Delivery

Shibuya Post Office, Tokyo 150-8681

Musashino University Admissions Office Document Receptionist

Once you have carried out all of the above steps, your application is complete.

Your application will not be completed solely by finishing the entry procedures online. You will need to pay your entrance examination fee and mail the application documents from a post office counter using "Kan-i Kakitome Sokutatsu" (express registered mail) before the application deadline (postmark deadline).

Notes for application submissions

- (1) We do not accept incomplete or late applications.
- (2) We will not return any application documents under any circumstances.
 (3) In principle, we will not return entrance examination fees that have already been paid. However, in cases (a) to (c) below, the entrance examination fee will be returned. If any of these cases applies to you, please contact the Musashino University Admissions Office (Tel: 03-5530-7300). Contact period: August 30, 2024 (Fri) to March 18, 2025 (Tue) 17:00
 - (a) You paid the entrance examination fee, but you did not submit the application documents.
 - (b) You paid the entrance examination fee and submitted the application documents, but the application was not accepted.
 - (c) You paid the entrance examination fee twice by accident.
 - The administration fee of 780 yen (P. 3) that is charged when the entrance examination fee is paid will not be returned. Note that the examinee is responsible for payment of the administration fee that is charged for the return of the entrance examination fee.
- (4) If you provide any false information for the examination or commit an act of dishonesty during the examination, we will rescind your acceptance to the university.

Location of examination

- (1) The examination is held on the Ariake Campus (3-3-3 Ariake, Koto-ku, Tokyo, Japan 135-8181; see P.10 for
- (2) This location opens at 8:30 am. Applicants must check the location of the examination room at the examination information center, and be seated in the seat with the corresponding exam number at least 20 minutes before the examination starts
- (3) Applicants will be allowed to enter the examination room up to 20 minutes after the examination starts. Any later arrivals will not be allowed to enter the room.
- (4) Carefully check the meeting time for the examination of your category to ensure you arrive in time. Try to arrive early by sufficiently considering the possibility of bad weather and public transportation delays due to accidents. On an examination site basis, the university may allow the examination to start later if the public transportation network experiences a delay on the examination day. Obtain from the public transportation provider an official certificate to prove the delay whenever possible and call the Musashino University Admissions Office to explain the situation (Tel.03-5530-7300). Due to the examination timetable, there is a limit to how late the examination can start. Make sure to leave for the venue with plenty of time to spare. As a general rule, the examination time cannot be changed if you come by the road network (such as a taxi), drive, or fly and are late. Please be aware that the university bears no responsibility whatsoever for any costs and individual disadvantages that applicants incur due to such circumstances. To view examination information for the examination day, please refer to the university website (https://www.musashino-u.ac.jp/).
- (5) On the day of examination, applicants not allowed to go outside of the Ariake Campus until completing
- Please bring your own lunch and have it in the test room.
- (7) No need your indoor shoes.

Examination

(General • Working Adult)

Admission Card

- (1) Your Admission Card will not be posted to you. Once you have completed your application, you must obtain your Card from the URL below after the Admission Card Release Date to obtain your Examinee Number. To obtain your Admission Card, you will need your application number and date of birth (eight digits). URL: https://www.mu-u.jp/jukenhyo/
- (2) Follow the instructions on the face photo upload screen on the online admission card page to upload your face photo. If you use a face photo data which you've already saved, available data format is JPEG, over W354 H472 pixel.
- (3) Once you have obtained your card, make sure that the information stated on your card is correct, including the address, name, examination date, and examination method. Also, please make sure that your face photo, which you uploaded in (2) above, is displayed correctly on your card. If you experience any difficulties in obtaining your Card or need to correct any information stated on it, please contact the Musashino University Admissions Office (Tel: 03-5530-7300).
- (4) Be sure to bring that card which is printed-out in either color or black-and-white by A4-sized sheet of plain paper with you on the day of your examination. In case your face photo on the card is unidentifiable as you, you need to take face photo and submit it to us on that day. So please make sure to check your face photo on printed out card in advance. If you do not have a printer, please print-out the admission card using a multicopy machine at a convenience store, etc.
 - As for the international student applicants, they need to print out your admission card and keep it ready at hand during the online examination.
- (5) On the day of your examination, please fold the A4-sized sheet of plain paper on which your Admission Card is printed in half and then in half again, and then place it on your desk with the side showing your ID photograph facing upwards.
- (6) Please be careful to keep the Admission Card as examination results will be announced using the Examinee Number shown on the Admission Card.

<Admission card release date>

Category	Admission card release date		
Intake I	September 18, 2024 (Wed) 15:00~		
Intake II	December 11, 2024 (Wed) 15:00~		
Intake III	March 5, 2025 (Wed) 15:00∼		

Writing Utensils

- (1) Bring pencils, mechanical pencils, and erasers.
- (2) You are not allowed to bring a watch with functions other than time and calendar functions. Ensure that the alarm is turned off.
- (3) You are not allowed to use your mobile phone to check the time. Ensure that your mobile phone is switched off throughout the examination.

Acts of Dishonesty

The following actions are considered acts of dishonesty. If there is any suspicion, the proctor may warn you or question you. If an act of dishonesty is committed, you will not be able to take subsequent examinations. In addition, examination subjects that you have already taken will become void.

- (1) Cheating (looking at a cheat sheet, reference book, other examinee's answers, etc., or being told answers from someone else)
- (2) Solving problems using a prohibited tool.
- (3) Opening your answer book or starting to fill in answers before the examination starts.
- (4) Not following the instructions when the "Stop answering. Put down your writing instruments." announcement is made. Continuing to hold writing instruments or filling in answers.
- (5) Carrying out an act that would benefit others, such as informing someone of an answer during the examination.
- (6) Using electronic instruments such as a mobile phone, smartphone, wearable devices, electronic dictionary, or IC recorder during the examination.
- (7) Allowing a mobile phone, etc. or watch to sound (receiving a call, alarm, vibration sound, etc.) during the examination.
- (8) Carrying out an act that would cause trouble to other examinees in the examination room.
- (9) Not following the proctor's instructions in the examination room.
- (10) Having someone other than the applicant pose as the applicant and take the examination.
- (11) Carrying out any other act that impairs the fairness of the examination.

Admission Card

- (1) Your Admission Card will not be posted to you. After the examination card release date, you must obtain your Card from the URL below.
 - To obtain your Admission Card, you will need your application number and date of birth (eight digits). URL: https://www.mu-u.jp/jukenhyo/
- (2) Once you have obtained your Card, make sure that the information stated on it is correct, including the address, name, examination date, and examination method. If you experience any difficulties in obtaining your Card or need to correct any information stated on it, please contact the Musashino University Admissions Office (Tel: 03-5530-7300).
- (3) You need to print out your admission card and keep it ready at hand during the online examination. You must keep your Admission Card after the examination, as the university will announce the examination results using the examinee numbers given on the Cards.

Examination (International students)

< Admission card release date >

Category	Admission card release date		
Intake I	September 18, 2024 (Wed) 15:00~		
Intake II	December 11, 2024 (Wed) 15:00~		
Intake III	March 5, 2025 (Wed) 15:00∼		

Notes for the online examination

Preparations

You will need to keep the following points in mind when preparing for your online examination.

- (1) Use your own web camera, headphones (earphones) and microphone (which may be built in to your PC). Do not use speakers.
- (2) Make sure that you can attend the online examination in a private room with no one else present on the day of the examination
- (3) Test your Internet connection beforehand by following the instructions provided on the Musashino University website. Make sure that you conduct this test in the same system environment as the one that you will use on the day of the examination.
- (4) Make sure that you read and understand the Online Student Selection Pledge (which you must submit [Form •]) and the manual for the online interview system. These documents can be found on the Musashino University website.

Examination day

- (1) Enter the URL for the interview 20 minutes before the scheduled start time and wait in the Interview Room. Avoid entering the URL manually as it's easy to enter it incorrectly. Instead, download your Admission Card and then copy and paste the URL. You also need to print out your Admission Card and keep it ready at hand during the examination.
 - * The scheduled start time for your interview may be subject to minor changes.
 - * Make sure that the device you use for the interview is connected to a power source and that all webpages and apps other than your Interview Room are closed before entering standby.
 - * You can use only one device. You must not use more than one device at the same time.
- (2) You may be refused an interview if you are unable to connect within five minutes of the scheduled start time for the interview.
- (3) Your interview will be recorded by the university to ensure that the examination is conducted fairly. Examinees are strictly prohibited from photographing, tape recording, video recording, or livestreaming their interviews and from taking notes about their examinations.
- (4) The following actions are considered acts of dishonesty, so your examination may be declared invalid if you are caught committing any of them.
 - 1) Leaving halfway through the examination
 - 2) Using an electronic device such as a PC, mobile phone, smartphone, or wearable device to do anything other than what the interviewer instructs you to do (e.g., conduct online searches) during the examination
 - 3) Cheating (looking at a cheat sheet, reference book or being told answers from someone else)
 - 4) Using a virtual background during the examination
 - 5) In case there is a person other than the applicant in the same room during the examination.
 - 6) Having someone other than the applicant pose as the applicant and take the examination
 - 7) Carrying out any other act that impairs the fairness of the examination
- (5) You may be contacted by the university on the day of the examination. Make sure that you can be reached at the telephone number and email address that you gave in your application as well as via the contact details that you entered in your application form ●-1.
 - (You must set your mobile phone or smartphone to silent and keep it away from you during the examination, so that you cannot use it unless there is an emergency.)
- (6) If you experience any difficulties in attending the examination due to technical problems at your end, please contact the Musashino University Admissions Office (Tel:03-5530-7300) within 30 minutes of the scheduled start time for the examination.
 - If you cannot get through, you can email the office instead (email address: nyushi@musashino-u.ac.jp). Note that your examination may be declared invalid if you contact the office after the scheduled end time for the examination.

Other matters to keep in mind

If Musashino University judges that it is difficult to conduct an entrance examination, etc., as originally planned due to a natural disaster or other unforeseen circumstances, it may take adaptive measures, such as deferring the examination time, postponing the examination, or changing the venue, content, or other details related to the examination. However, that Musashino University is not responsible for any associated individual damages incurred by the examinees. If such adaptive measures are to be taken, they will be listed on the Musashino University website (https://www.musashino-u.ac.jp/). Please check the website for details.

Announcement of examination results

On the examination result announcement day, the university will send to successful candidates a pass notice and the Admission Procedure Guidelines via Kan-i Kakitome Sokutatsu (express registered mail). (If you did not pass, you will not receive a notice.) You will receive the materials on or after the day following the announcement. If your address has changed since you submitted your application, visit the post office to sign up for the service to have your mail transferred to your new address. The university will not respond to any inquiries regarding your result. To check whether you have passed or failed, access the "Automatic Inquiry System for Entrance Examination Results" from your mobile phone or PC.

Automatic Inquiry System for Entrance Examination Results

- This online system allows you to check your entrance examination results from your smartphone or PC: URL https://www.gouhi.com/mu-u/
- Available time: Between12:00 pm on the announcement day and 12:00 am the following day.
- Password: Your date of birth (four digits)
 - Example: If you were born on May 21, your password will be "0521."
- Notes
- We do not accept technical malfunctions or other such problems relating to this system as valid reasons for late admissions under any circumstances.
- We do not provide a support service for helping you use the system or access information such as your examinee number or password. If a person other than the applicant wishes to use the system, the person will need to contact the applicant to obtain the necessary information.

Admission Procedure

We will send the Admission Procedure Guidelines to successful applicants. Follow the instructions to complete the admission process during the specified period. (Mail the required documents (postmark deadline).) Note that for the enrollment process, you must submit the Written Oath signed by you and your guarantor.

Transfer the admission procedure fees from your financial institution during the admission period. Note that the documents you submit will not be returned to you under any circumstances.

Paying the Admission Procedure Fees

Successful applicants are required to pay the fees charged as part of the admission procedure and submit their admission documents during the admission period.

We offer two methods of payment: lump-sum procedure and two-stage procedure (installment and postponed payment).

The admission procedure must be completed by either method within the admission period.

Lump-sum procedure

Pay the admission procedure fees in a lump sum.

Category	Admission period				
Intake I	September 28 (Sat) to October 8 (Tue), 2024				
Intake II	December 21 (Sat), 2024 to January 9 (Thu), 2025				
Intake III	March 15 (Sat) to March 21 (Fri), 2025				

^{*}Only lump-sum procedure is accepted for Intake III

Two-stage procedure (installment and postponed payment)

Pay the admission procedure fees in two separate installments by paying the admission fee during the first admission period and the rest of the fees during the second admission period.

Cotogony	Admission period				
Category	1st admission period	2nd admission period			
Intake I	September 28 (Sat) to October 8 (Tue), 2024	October 9 (Wed), 2024 to March 11 (Tue), 2025			
Intake II	December 21 (Sat), 2024 to January 9 (Thu), 2025	January 10 (Fri) to March 11 (Tue), 2025			

Admission Procedure Guidelines will be sent to successful applicants. You should review them carefully.

Termination of Enrollment and Refund of Admission Procedure Fees (Excluding the Admission Fee)

The fees charged as part of the admission procedure must be paid in full during the admission period. However, if you decide not to enroll at Musashino University because you have passed another university's entrance examination, we will refund the fees you have paid. We cannot process any request if there is a deficiency in relation to the request process or the required documents.

(1) Advance Notice of Request for Refund of Admission Procedure Fees (Excluding the Admission Fee) Fill out the form entitled "入学手続時納入金(入学金以外)返還予告書" ("Advance Notice of Request for Refund of Admission Procedure Fees [Excluding the Admission Fee]") and post it (by the postmark deadline) during the admission period together with your admission documents. We will not accept this request if it is submitted after the period.

(2) Notice of Termination of Enrollment

After completing the advance notice, fill out the form entitled "入学辞退兼入学手続時納入金(入学金以外) 返還願" ("Request for Termination of Enrollment and Refund of Admission Procedure Fees [Excluding the Admission Fee]") and post it by Kan-i Kakitome Sokutatsu (Express registered mail) to arrive no later than 4:00 pm on March 31, 2025 (Monday). We will not accept this request if it reaches us after the stipulated period.

(3) Return of Admission Procedure Fees (Excluding the Admission Fee) The refund will be transferred via a financial institution (your designated bank account) in late April 2025.

Tuition fees and other fees

[For reference: Tuition fees and other fees for academic year 2024] Tuition fees and other fees for academic year 2025 will be decided around August.

(Unit: Yen)

			Tuition fees	Other fees		
Year	Semester	Admission fee	Admission fee Tuition fee Education enhancement fee		Alumni association (Murasaki Association) membership	Total
	First (during admission procedure)	250,000	235,000	82,500	10,000	577,500
First year	Second (Sept)	0	235,000	82,500	0	317,500
		250,000	470,000	165,000	10,000	895,000
	First (Apr)	0	235,000	87,500	0	322,500
Second year	Second (Sept)	0	235,000	87,500	0	322,500
		0	470,000	175,000	0	645,000

- In addition to the above fees, students must pay the Personal Accident Insurance for Students Pursuing Education and Research and Incidental Liability Insurance during the admission procedure and the first semester (April) of each academic year.
- If you enroll in courses that involve experiments or practical assignments (including practice teaching), experiment/practical fees will be charged separately.
- Graduates of Musashino University, Musashino Women's College, or the Musashino University Special Program
 and those who have completed graduate programs at Musashino University Graduate School are entitled to a
 full exemption from the admission fee. Graduates of the Musashino University Distance Learning Division are
 entitled to a 25% exemption.
- Graduates of Musashino University or Musashino Women's College are exempt from the alumni association membership fee.

Access to the Ariake Campus (Examination Location)

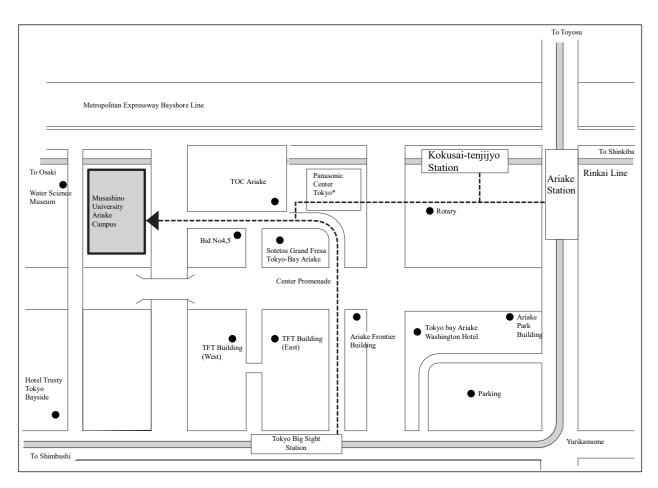
Ariake campus

3-3-3 Ariake, koto-ku, Tokyo 135-8181

Please use public transport when coming to Musashino University. Bringing a vehicle (including a two-wheeler) is not permitted.

- 7 minutes' walk from Kokusai-tenjojyo Station.
- 6 minutes' walk from Tokyo Big Sight Station.





* You can pass through the Panasonic Center Tokyo

Handling of Personal Information

Personal information provided at the time of application is used only for the implementation of the entrance examinations and provision of educational services after admission, in addition to statistical processing in a manner that does not lead to the identification of individuals (detailed content is described under "Description of Important Matters Concerning our Handling of Personal Information," presented during the admission procedure), and will not be used for any other purposes.

Affix photo here	

Student No.:	* Musashino University students only

Furigana							
Name (Japanese)					Gender: M / F	Date of birth	(Age: years old)
Name (English) (in capitals)	(Your names must be entered in the same order as they appear in your passport. NAME and MIDDLE NAMES.)			your passport. If	you do not have	a passport, enter your	names in the following order: SURNAME, FIRST
Contact no. (for examination)* (international students only)	Tel:						
Program, course and field of interest	Program: Course:			Course:			Field:
Chosen research theme under this program							
Name of project of that you wish to conduct					Cours	se of interest	Daytime course / Evening course
Title of your bachelor's thesis (Enter "None" if you did not write one)							
Do you intend to work after enrollment?		employment) / No		of your ser	of the faculty member in charge r seminar or your supervisor None" if you don't have one.)		

We need your telephone number in case we have to contact you (e.g., to deal with a problem associated with the examination). Make sure that you can be reached at the telephone number provided here on examination day.

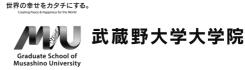
(MM/YYYY)	Enrolled in	Elementary School
(MM/YYYY)	Graduated from	Elementary School
(MM/YYYY)	Enrolled in	Junior High School
(MM/YYYY)	Graduated from	Junior High School
(MM/YYYY)	Enrolled in	High School
(MM/YYYY)	Graduated from	High School
(MM/YYYY)	Enrolled in (Department) (Faculty) (University)	
(MM/YYYY)	Graduated or expected to graduate from (Department) (Faculty) (University)
(MM/YYYY)		
(MM/YYYY)		(Company name)
(MM/YYYY)		
(MM/YYYY)		
(MM/YYYY)		
Detailed job description:		
	(MM/YYYY)	(MM/YYYY) Graduated from (MM/YYYY) Graduated from (MM/YYYY) Enrolled in (MM/YYYY) Enrolled in (MM/YYYY) Graduated from (MM/YYYY) Farolled in (Department) (Faculty) (University) (MM/YYYY) Graduated or expected to graduate from (Department) (Faculty) (University) (MM/YYYY)

- * Please make sure that you submit certificates for all of the university and higher education institutions that you refer to on this form.
- * Complete this form using a ballpoint pen (black) or a fountain pen. If there is not enough space, please attach a separate sheet (A4 sheet).

* You can complete this form using a PDF editing tool, but make sure that the original layout remains unchanged.

Continue to **0**-2





Student No.:	* Musashino University students only	
		J
Furigana		
Name		

■ Qualifications acquired (Enter "None" if you have no qualifications to list)

If you enter information concerning a test, qualification, etc., be sure to submit a photocopy of written proof of your results (scores).

Teaching license *1 (including expected acquisition of a teaching license)		
	Examination/qualification:	(Score, etc.:
Language examinations or qualifications*2	Examination/qualification:	(Score, etc.:
	Examination/qualification:	(Score, etc.:
	Examination/qualification:	(Score, etc.:
National examinations or public qualifications	Examination/qualification:	(Score, etc.:
	Examination/qualification:	(Score, etc.:
	Examination/qualification:	(Score, etc.:
Other examinations or qualifications	Examination/qualification:	(Score, etc.:
	Examination/qualification:	(Score, etc.:

^{*1} If you are applying to the Master's Program in Japanese Literature, the Master's Program in Mathematical Engineering, or the Master's Program in Education and want to obtain a teaching specialist license, fill in this section and submit a copy of your teaching license (if you are likely to acquire a teaching license, submit the certificate of expected acquisition of teaching license).

■ Complete only if you have a nationality other than Japanese

Nationality	ationality			Expiry date (/ /)
Japanese language examinations (Circle each applicable examination and give your score)		Japanese Language Proficiency Test (JLP	Score:	
		Japanese University Admission for International Students (EJU) (Japanese as a Foreign Language [excluding writing])		Score:
		J.TEST of Practical Japanese		Level: Score:
	n	Business Japanese Proficiency Test (BJT)		Score:
		Japanese Proficiency Test (JPT)		Score:
		Japanese proficiency test for Japanese majors administered by the Ministry of Education of the People's Republic of China		Level:





^{*2} If you want to request an English examination exemption, write your score that meets the requirements specified by the university and submit a copy of the document certifying the score. You are required to submit the original for your admission procedure.

Research Plan

Page no.: (Total no. of pages:

0

Musashino University Graduate School 2025

Furigana	a ocience		Student No. * M	usashino University students only
Name				
Program and course				
of interest	Program:	Course:		Field:
C	2-year course / 1-year course for	Do you want to us	e the extended	77 / 77
Course	working adults	study pro		Yes / No
Chosen research them	e under this program:			
Background, goal, method	od and expected outcome of your rese	arch (be sure to clarify	the source and inc	licate quotations and references):

^{*} You can complete this form using a PDF editing tool, but make sure that the original layout remains unchanged.

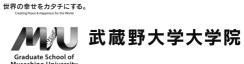




^{*} If your research plan will not fit on a single A4 sheet of paper, you can add extra sheets. Photocopy this form and insert the page number in the top right-hand corner of each page.

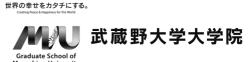
Name of Applicant	Family			First		M	fiddle		
Name of Referee (Recommender)	Family			First		N	fiddle		
Affiliation (Position/Title)									
Relationship to the Applican	nt								
How long have you known t Applicant?	the								
Phone number									
Signature/Seal									
					3	eal I	Date Date N	MM/DD/YY	YYY
Evaluate the ability of the	he applicant as a	scholar/educ	cator by	selec	ting the follo	wing items			
Please rate the applicant as category.	s the following	Outstanding	Excell	ent	Very Good	Good	Average of Below		Inable to Judge
Data Analytical Ability									
Originality/Creativity									
Responsibility/Diligence									
Ability to Work with Othe	rs								
Research Deployment Abi	lity								
Overall Assessment	Highly Recommended	Recomm	ended		Neutral	Not Ro	ecommended	Unable	to Judge
Overan Assessment									





Reasons for recommending the a	<u>ppiicant</u>		





Online Pledge

Online Student Selection Pledge

FAO: President of Musashino University

As an examinee taking the online entrance examination for Musashino University, I hereby pledge the following.

- 1. If a problem occurs during the examination, I will contact the Musashino University Admissions Office by telephone (Tel: 03-5530-7300) immediately.
- 2. I will make sure that no one else is present in the room during the examination.
- 3. I will test my Internet connection beforehand to make sure that all the necessary online system requirements will be met on examination day. Furthermore, I will use the same room for the examination as the one in which I tested my Internet connection beforehand.
- 4. I will not use a virtual background during the examination.
- 5. I will allow Musashino University to video record my examination to ensure that it is conducted fairly (as long as the recording is used only for student selection purposes).
- 6. I will not photograph, tape record, video record, livestream, or take notes about the examination.
- 7. I will not leave halfway through the examination.
- 8. I will not commit any acts that may compromise the fairness of the examination (i.e., actions that the Admission Guidelines define as acts of dishonesty).
- 9. I accept that my examination and/or admission may be cancelled if I violate this pledge.

|--|--|--|--|--|

Date of completion: (MM/DD/YYYY)

Name of applicant (must be written by the applicant)	Seal

^{*}If you do not have your own personal seal, please add your signature.

After you completed this form, send it with other required documents in the same envelope by post.





^{*}You must submit a separate pledge for each examination category.

Request for Application Eligibility Examination

Musashino University Graduate School 2025

Application No.	

		Date of s				of submission:				(MM/DD/YYYY)		
Furigana					Gend		Date of l	oirth:				
Name					M /	r				(Ag	e:)
Current address	〒(-)					Tel: Mobile	- e phone:	-	-		
Attained level of education							Nat	ionality				
Reason Circle the applicable item	Junior collegAdvanced voOther school	ocational school	• Higher p	profession	al school)	Vis	a Status	Expiry date (1	1)
Program, course and field of interest (Write your field of interest if you are applying to the Master's Program in Accounting, Architectural Design, or Nursing.)	Program: Course:							Fie	ld:			_
Course (Fill in this section if you are applying to the Master's Program in Business Law, the Speech Pathology Course, the Master's Program in Practical Social Work, or the Master's Program in Environmental Management.)		2-year course / 1-year course for working adults	Extended study program * Circle either answer.		I	I don't want to use Circle or		Examina catego Circle one categor	egory one of the		General Working a nternation tudent	
Chosen resea under this p				•	•				•	•		
Name of faculty												
* If you are applying to th Course of the Master's Prog Culture, you are not required you are applying to the Mas Science, write the name of t	est be Business Japanese ram in Language and to fill in this section. If ter's Program in Data the project of interest.			ol: : In				9 11				- 1
* If you are applyin program.	g to the Master	's Program in Da	ita Science, the C	Clinical Ps	sycholog	y Cours	se, or th	e Speech	Pathology Cours	e, you o	annot u	se the
		(MM/YY	YYY) Enrolled	in					El-	ementai	ry Schoo	ol
			YYY) Graduate								ry Schoo	
			YY) Enrolled								gh Schoo	
			YYY) Graduate						Jui		gh Schoo gh Schoo	
	(MM/YYYY) Enrolled in (MM/YYYY) Graduated from								gh Schoo			
	(MM/YYYY) Graduated from High School (MM/YYYY)							J1				
Academic		(MM/YY										
background												

Add this document along with the accompanying documents listed below as attachments to an email and then send the email to the Musashino University Admissions Office.

1) Request for Application Eligibility Examination (this form)

- 2) Graduation certificate and academic transcript (their copies)
 - These certification documents must be written in Japanese, English, or Chinese. If they are written in another language, an official Japanese or English translation must be submitted along with the original. Translation need to be certified as the identical to the original certificate by your school/an embassy/consulate or an appropriate private office (except Japanese language school). If the translation is to be done by a private company etc., the translation should clearly indicate the agency and be signed or stamped by the translator.
- 3) Statement of reason for application (free format)

Work experience

(Provide a brief description of each job that you have had)

(MM/YYYY)

(MM/YYYY)

4) Written proof of your Japanese or English proficiency (with scores) that meets the requirement for application eligibility

Musashino University Admissions Office email address for submission of your documents: nyushi@musashino-u.ac.jp

Document submission period: From Friday, July 19 to Thursday, July 25, 2024 if you are applying for Intake I. From Friday, October 18 to Thursday,

October 24, 2024 if you are applying for Intake II. From Friday, January 10 to Thursday, January 16, 2025 if you are applying for Intake III.

* The title of your email must be as follows: "Application Eligibility Examination for Master's program". Provide your name, course and contact information in the body of the amplity and attach documents 1). (4) shows in addition to this form.

in the body of the email and attach documents 1)-4) above in addition to this form.



